



Operacijo delno financira Evropska unija, in sicer iz Evropskega socialnega sklada. Javni razpis za izbor operacij se izvaja v okviru Operativnega programa za izvajanje Evropske kohezijske politike v obdobju 2014-2020, prednostne osi: 10. Znanje, spretnosti in vseživljenjsko učenje za boljšo zaposljivost; prednostne naložbe: 10. 1. Krepitev enake dostopnosti vseživljenjskega učenja za vse starostne skupine v formalnem, neformalnem in priložnostnem okolju, izpopolnjevanje znanj, spretnosti in kompetenc delovne sile ter spodbujanje prožnih možnosti učenja, vključno prek poklicnega usmerjanja in validiranja pridobljenih kompetenc; specifičnega cilja: 10. 1. 1. Izboljšanje kompetenc manj vključenih v vseživljenjsko učenje.

Naziv razpisa / operacije	Javni razpis za pridobivanje temeljnih in poklicnih kompetenc od 2016 do 2019
Vrsta programa	50-urni splošni neformalni program
Ime izobraževalne aktivnosti	Mozaik v angleškem jeziku za kompetentno komunikacijo s strankami
Izvajalec izobraževalne aktivnosti	Javni zavod Cene Štupar – Center za izobraževanje Ljubljana
Lokacija izvedbe	Linhartova 13, 1000 Ljubljana

MOZAIK V ANGLEŠKEM JEZIKU

ZA KOMPETENTNO KOMUNIKACIJO S STRANKAMI

Izvedba: 1. 9. 2016 – 13. 10. 2016

GRADIVO ZA TEČAJ V OBLIKI DELAVNIC

Gradivo je bilo pripravljeno v okviru projekta Pridobivanje temeljnih in poklicnih kompetenc 2016-19. Udeleženci programa so bili zaposleni tako iz javnega kot zasebnega sektorja. 77 % vključenih udeležencev je bilo starejših od 45 let.

Zbrala, uredila in pripravila ga je izvajalka programa, Kristina Brumat.

Javni zavod Cene Štupar - Center za izobraževanje Ljubljana Linhartova 13, 1000 Ljubljana <u>www.cene-stupar.si</u> T: 01 23 44 402; E: info@cene-stupar.si







Think of meeting people and gather the vocabulary for the topic. Try to explain the words and expressions in English.

MEETING PEOPLE







Listen to the recording and answer the questions.

https://www.youtube.com/watch?v=SfxUnwojjYI

What is it?

How many people are talking?

What is the topic?

What kind of a conversation is it?

Listen to the recording again and try to catch how they carry through the main parts of the conversation.

Greeting:

Introduction:

Exchanging business info:

Offering cooperation:

Exchanging contact info:

Accepting the offer:

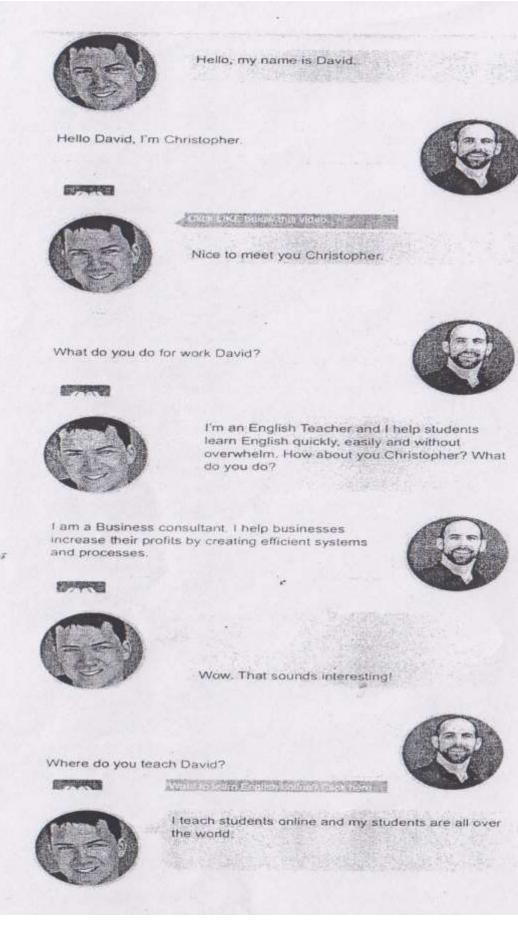
Saying goodbye:







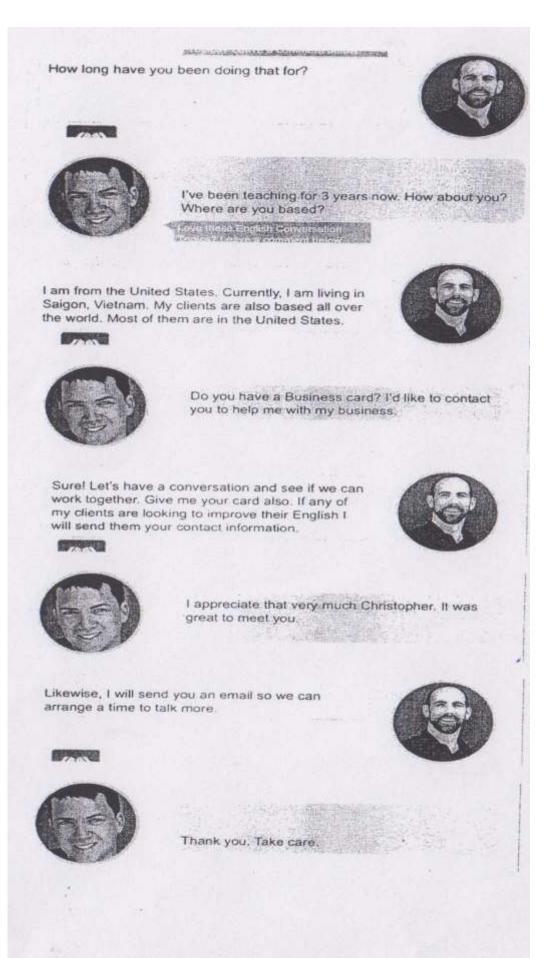
Check the vocabulary in the text below and revise it.

















Work in pairs: Use the expressions from above in short dialogues with a partner.

BUSINESS INFORMATION AND CONTACTS

What sort of information we exchange?

How can we get in touch with clients/customers/colleagues/ potential business partners?



- c Florent Canaux
- d Bryce Anderson
- e Dr. Akanje
- f Yoshiro Takeo's office
- g Kangnam International
- h Sanjay Shiraz

- is on the twelfth floor.
- has offices in New Delhi.
- is a book company.
- works in the Purchasing Department.
- is an accountant.
- is a software designer.
- has branches in Rome and Paris.







3 Complete the sentences. Use the words in the box. e-mail address Tokyo works Marseille extension fax a Yoshiro Takeo works in b Dr. Jasmine Akanje for the University of Chattanooga in Tennessee. c You can contact Sanjay Shiraz by telex, telephone, and d The Novalux office is in e The of Bryce Anderson Financial Services is 101 Prospekt Mira, 129812 Moscow, Russia. f You can contact Go Yong Sun by His address is sungy@kangnam.co.kr. g Dr. Akanje's telephone number is (1) 615 9123 146. Her is 1472. 4 Write the questions. a What is Yoshiro Takeo's e-mail address? Yoshiro Takeo's e-mail address is creat@pacificadvertising.co.jp. b Where is the Kangnam office? The Kangnam office is in Seoul. c Elena Finkelstein's telephone number is (7) 095 247911. d The Novalux office is in Marseille. e: Yoshiro Takeo's fax number is (81) 03 5227 068/9. f The University of Chattanooga is in Tennessee. g Florent Canaux's e-mail address is florent.canaux@novalux.co.fr. h The Raj Software Design office is in New Delhi. Go Yong Sun's telex number is K38657KANGBK.

Work in pairs: Use the business cards to introduce yourself and your business: give information and ask for information.









Look at this list of appointments at Mitsubishi's Hong Kong office. Write what each visitor says. You are the last visitor.

	a	10:30 / to see John Golden / Hideo Nakanishi / NKK Good morning, I have an appointment with Mr. Golden at 10:30. I'm Hideo Nakanishi from NKK.
-	Ь	11:15 / to see Teruo Kawasaki / Grace Ma / Ricoh
	c	2:20 / to see Marilyn Held / Toshi Ikeda / Futura Computers
	đ	3:00 / to see Yonha Lee / Richard Bolton / Asia Week magazine
1		story to see forme Dee / Normer Dotton / Asia week magazine
1	e	3:30 / to see Frank Allen / you / your company or college

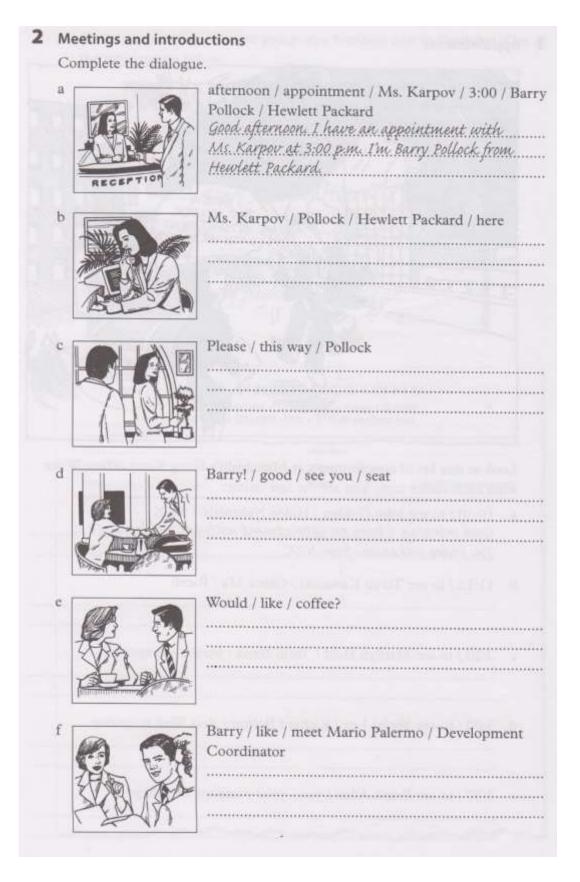
Complete the introductions.

Work in pairs: Use the business cards above and practise more in pairs.









Work in pairs: Practise in pairs with the information on the above given business cards.







Gathering vocabulary.

What are different **departments** in a company called? Explain what they do.

What are some other **positions or working posts**?







Listen to the first recording (informal) and try to find phrases for the main parts of the introduction (greetings, introducing yourself, introducing others, small talk, saying goodbye). List them below.

Then listen again and check them. Add some if necessary.

https://www.youtube.com/watch?v=m9Cda9xyMr0

Listen again and follow the text below. Revise your list.



Follow the same instructions with the formal introduction recording.

Conversation (formal)

Kate: Good morning. I don't think we've met. Let me introduce myself. My name is Kate Russel. Julie: How do you do. My name is Julie Bates. Kate: How do you do, Ms Bates. Allow me to introduce my colleague, Sue Halen. Julie: Well, actually, we've already met. Hello Ms Halen. How are you? Sue: Very well, thank you. It's very nice to see you again. Julie: And you. Kate: Well, we must be on our way. It has been a pleasure meeting you, Ms Bates. I hope to see you again soon. Julie: Likewise. I look forward to seeing you both again.

Work in pairs: Use the phrases from your lists in short dialogues in pairs.

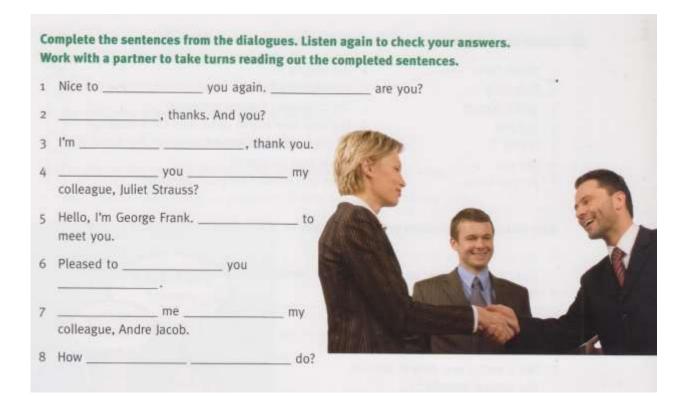






Listen to the recording on CD and do the following exercises.

Colleagues from across Europe a What is the relationship betwee	re attending a kick-off meeting. Listen to the three dialogo n the people below?
a They have never met before.	
b They have met before but prob	ably do not know each other very well.
c They probably know each othe	r quite well.
1 Steve and George	4 Paula and Steve
2 George and Paula	5 Andre and Steve
3 George and Juliet	









G

Match the two parts to make small talk questions.

- 1 Which hotel -
- 2 How long
- 3 Which airport
- 4 Did you
- 5 Is this
- 6 Are you
- 7 Do you know
- d the first time you've come here for a meeting?

a did you fly into?


b are you staying at?

- e a colleague of Jim Robertson's?
- f come here by plane?
- g have you worked for your company?

c my colleague, Yvonne Jamieson?

Now match these answers to the questions.

- A Not really. He works in marketing and I'm in customer service.
- B No, we came by car.
- C Almost fourteen years.
- D London Stansted.
- E No, I don't think we've met.
- F No, it isn't. I was here in June for the kick-off meeting.
- G The Carlton International, off Shaftesbury Avenue.



Work with a partner to practise making introductions and small talk.

Partner A	Partner B
Say hello and introduce yourself.	
	Say hello and introduce yourself.
Ask about B's journey to the meeting.	
	Respond. Ask about A's hotel.
Respond. Ask if this is B 's first meeting at the head office.	
	Respond. Ask how long A has worked for the company.
Respond.	





REVISION TASK (to be handed out): Look at the list of expressions below and use them in role-play dialogues for the below given situations.

1. GREETING PEOPLE

Greeting

How do you do?

I'm (very) pleased/delighted to meet you. It's (very) nice to meet you.

Hello. Hi. (very informal) Nice/good to meet you. Nice to have you with us. Pleased to meet you.

Hello/Hi. How are you?

Reply

How do you do?

→

Hello. Hi. (very informal) It's (very) nice to meet you too. I'm pleased to meet you too.

Nice/good to meet you too. Pleased to meet you too.

Very well, thank you. And how are you? Fine, thanks. And how are you? Not bad, thank you. And how are you?

2. INTRODUCING ONESELF

Hello, I'm...Irom...Hello my name is...I work for...Hello, let me introduce myself.I'm in charge of...I'm ...I'm responsible for...Hello, (first name+surname)I've got an appointment with...



EVROPSKA UNIJA EVROPSKA UNIJA SOCIACHI SKLAD NACOZIA V VAŠD PRIHODNOST

Phrase of	introduction	+	relevant information
NEUTRAL Mr Jaeger	I'd like you to meet May I introduce I'd like to introduce	Claude René	a colleague of mine from France. our Marketing Manager.
INFORMAL			
Wellersen	Can I introduce		He's with the Chicago Consulting Group.
Wolfgang	i want you to meet	John Benny	a friend of mine.
			He's over here on business.

SMALL TAI	LK	
Topic Journey	Questions What was your (flight / journey) like? How was your (flight / journey?)	
Weather	What was the weather like in (England)? How was the weather in (England)?	
Visits to your country	Is this your first (visit / time) here?	
Food	Do you like (Italian) food? What do you think of (Italian) food?	10.14
Hotel	How's your (room / hotel)? What's your (room / hotel) like? Is everything OK at your hotel? Where are you staying?	
dol	. What do you do at (ABC Industries)?	
Visitor's home	Which part of (England) do you come f. om? Where do you live in (England)?	
Visitor's plans	How long are you staying here? What are you going to do (during this visit)?	

4.Roleplay: in pairs, practise the phrases from above in dialogues.

(introducing a new colleague to the team, a business partner from abroad visiting, replacing a colleague on sick-leave, picking a client up at the airport...)







WELCOMING GUESTS

Gather vocabulary on the topic of welcoming business related guests.

WELCOMING GUESTS







Listen to the recording and gather expressions used showing hospitality in **informal** situations.

https://www.youtube.com/watch?v=oRvSi-MSa1c

Listen to the recording again and check, correct or complete your list. Now listen again, follow the text on the screen and check your list.

Work in pairs: Practise the expressions in pairs in short dialogues.







Repeat the exercises in steps according to the above given instructions for the **formal** dialogue in the clip.

REVISION TASK (to be handed in)







- 1. Revise the phrases and expressions from the recordings of informal and formal welcoming a guest.
- 2. Prepare and write down the expressions you can use to express the following:
- Greet your host/visitor.
- Pay a compliment to your host/visitor.
- Offer to take their coats and umbrellas.
- Make them feel welcome and comfortable.
- Offer them a drink.
- Ask about their habits of having their coffee/ tea.....
- Offer some refreshments.
- Ask about getting there.
- Ask about a relative/friend/colleague....
- Explain the plan for the evening.
- Apologise because you're busy and leave the visitors to somebody else.
- 3. Role play: Now act out the expressions with a partner and provide a response for every expression.







TELEPHONING

Listen to the recording and say:

-what is it?

-who is talking?

-what about?

-what they say?

https://www.youtube.com/watch?v=jE9stBEXkG0

Put down the expressions used, listen again and check or complete them.



REPUBLIKA SLOVENIJA MINISTRSTVO ZA IZOBRAŽEVANJE, ZNANOST IN ŠPORT





ON THE PHONE



Complete the conversations with phrases from the box.

I'm phoning line's busy Speaking to hold I'll give it we'll get back to you This is leave a message speak to take a message have extension I'm afraid phone back later take your call at her desk putting you through

1 A Hello. Could I ______ Sam Jackson, please? B ______ Mr Jackson's in a meeting. It won't be over until 3.00. Can I _____ ?

A Yes, please. Could you ask him to phone me? I think he's got my number, but ______ to you again just in case. It's 743 219186.

- 2 A Can I _____ 2173, please?
 - B The ______ at the moment. Would you like
 - A Yes, please. (*Five seconds later.*)
 - B I'm _____ now.
 - A Thank you.
- 3 A Could I speak to Alison Short?
 - **B** I'm afraid she isn't _____ at the moment. Do you want to hold?
 - A No, don't worry. I'll _____
- 4 A Can I speak to Terence Cameron, please?
 - B _____ Holly Lucas.
 - _____ about a letter I got this morning.
- 5 A Hello. This is Incom International. There's no one here to at the moment. Please ______ and as soon as we can.







Use the above given expressions in sentences to express requests and wishes.

- **REQUEST**: Could I/ Could you.....
- WISH: I would like to.....

Work in pairs: Use them in short dialogues with a partner and provide short responses.

Listen to the recorded phrases used in telephoning in informal and formal situations. Follow the instructions given in the exercises.







https://www.youtube.com/watch?v=YMxA4Q94qao

Work in pairs: Use the expressions you put down in the exercise in short dialogues in pairs. Provide the response to the expressions.

Listen to the recording and hava a discussion on the following:







https://www.youtube.com/watch?v=uhdiY50It3o

-Who is calling?

- Who answers the call?
- Who would she like to talk to?
- Does she get through?
- What is the reason?
- What will happen next?
- What happens after they hang up?

Listen to the conversations on the CD and do the following exercises.







Three people are calling the company Micah Information Systems. Listen to the three dialogues and complete the table.

	CALL 1	CALL 2	CALL 3
Who is calling?			
Who does he/she want to speak to?			
Does he/she get through? If not, why not?			
What will happen next?			
British English The line is engaged. mobile (phone)	American English The line is busy. cell (phone)	1	

Work in pairs: Discuss the calls in pairs. Give the information from the table above in full sentences. Ask more questions about the call. Make notes.



REPUBLIKA SLOVENIJA MINISTRSTVO ZA IZOBRAŽEVANJE, ZNANOST IN ŠPORT





2 Listen again and complete the sentences from the dialogues.

- 1 Micah Information Systems. Sylvia
- 2 I'll _____ Mr Seide you ____
- 3 It's Karen Miller ____
- 4 | actually ______ to speak to Maria.
- 5 Just ______ on a moment while I make the
- 6 I'm _____ Maria's line is _____
- 7 I'll try _____ later.
- 8 Let me just _____ a pen.
- 9 Nice to _____ from you.
- 10 I'm actually talking to someone on the other

Which sentences (1-10) can be used:



- a
 to say who you are? 1, 3
 e
 to say that somebody (or you) can't talk now?

 b
 to open a conversation politely?
 talk now?

 c
 to say who you want to speak to?
 f
 to say you will call again later?

 d
 to put a caller through to another person?
 g
 to take or leave a message?

Match the two parts to make questions from the dialogues. 3

1	Could I speak	a my mobile number?
2	Can I take	b through to her?
3	Could you ask	c have your number?
4	Could you tell me	d back in ten minutes?
5	Does Mr Seide	e your name again?
6	Is she there	f a message?
7	Shall I put you	g ask what it's about?
8	Can I just	h at the moment?
9	Can I call you	i to jörg Seide, please? a. h
10	Have you got	him to call me back?

Now match these answers with the questions. Sometimes more than one answer is possible.

- A Certainly.
- B Yes, he does.
- C Sure, no problem.
- D My name is John Ellis.
- E Yes, I have.
- F That would be great.

- G Yes, she is.
 - H I'm afraid he's in a meeting.
- I l need to ask her about the project meeting next week.
- / Yes, please.







There are usually two ways of saying the same thing: a formal way, or a less formal way. Find pairs of expressions with the same meaning and complete the table.

Can I speak to	Bob, please?	Certainly.	-Could I speak	tu Bob, please?
Thanks.	What's it about?	Could	you please hold?	Hang on a moment.
Can I just ask w	hat it's about?	Shall I put you	u through to her?	Sure.
	Do you want to sp	eak to her?	Thank you.	
MORE FORMAL		LESS	FORMAL	
Could I speak to Bob, please?		Gan	l speak to Bob, please?	97,

Look at the situations below and make excuses for why your boss doesn't want to come to the phone. Try to use *I'm afraid*, *I'm sorry*, or *actually* in each sentence. Remember that you don't always need to tell the truth when making an excuse!

EXAMPLE

I'm afraid she's unavailable. She's actually out of the office today.

EXCUSES

having lunch out of the office today/this afternoon on a business trip in a meeting on another line









Work with a partner to practise the dialogue below.

A		B	
	Answer phone.		Say hello and make some small talk.
	Respond.		Change subject and ask to speak to somebody.
	Person is unavailable. Say why and offer to take message.		Leave message.
	Take message.		Say thank you and goodbye.

Often when we telephone we have to deal with communication problems. Listen to the dialogues and match them with the problems. Sometimes more than one answer is possible.

		CALL
8	The caller is speaking too quietly.	
þ	The person called didn't understand what the caller said.	
	The person called wants the caller to say something again.	
	The caller is speaking too fast.	
g-	The caller has called someone by mistake.	
	The person called doesn't know how to write a word.	
	The phone itself is making a lot of noise.	
þ	The previous call was cut off and the caller has to call the other person back.	

Now complete the extracts from the dialogues with words from the box. Then listen again to chec your answers.

slowly = up = cut = line = catch = spell = could = wrong

	1 Sorry, I didn't	_ that.	2 Sorry, you repeat that, please?	
03	Sorry, can you speak a bit, please?		4 Sorry, I think you have the number.	
5	Sorry, this is a really bad		a 1	
			6 Sorry, we got off.	
7	Sorry, could you for me, please?	that	8 Sorry, could you say that a bit more, please?	







Listen to the voicemail greeting and the first caller's message again and complete the sentences.

You've	Lessa Logistica.
one is	¹ to take your call at the moment.
Please	a message after the5



	_ ⁶ is Walter Jackson 7 for Valeria Siuliar	
Maybe you can_		
back to me as so	on as you've	
	" the date and time	e
with everyone.		
l think you have	my number already, I	9.0
here it is	=, just in	
	10 A	
Hope to speak to	5 VOG	1

Anke Schmidt works at JKL Consulting in Stuttgart. Listen to these two phone calls she receives and say in which call:



- a the caller gets through.
- b the caller leaves a message.
- c the caller gives his or her phone number.
- d Anke says she will ring back. 🗇
- Anke says she will ask a colleague to ring back.

Now listen again and write down the two messages.

Put the words in the right order to make sentences from the first call. Then listen again to check.

- 1 afraid here I'm the isn't at moment jonathan
- a message like him leave would to a for you ?
- 3 me pen get let a .
- 4 call ionathan shall ask you back I to ?
- 5 number he does your have ?
- 6 gets I'll your make jonathan message sure .







REVISION TASK (to be handed in)

1. Revise the expressions used on the phone and then use them in sentences to:

- Introduce yourself on the phone
- Explain why you're calling
- Ask to speak with Ms Collins
- Explain your colleague is not at the desk: give reasons and ask if you can help
- Offer to take a message
- Leave a message for your client
- Say thank you for the information and explain you will call back later
- Transfer the call
- Ask to hold: then put the caller through
- Apologize for the wrong number
- Ask for a return call and give your number
- Thank the co-speaker and say goodbye
- Ask about when you can call back/ ask about the convenient time to call back

2. Use them in short dialogues with a partner-respond appropriately.





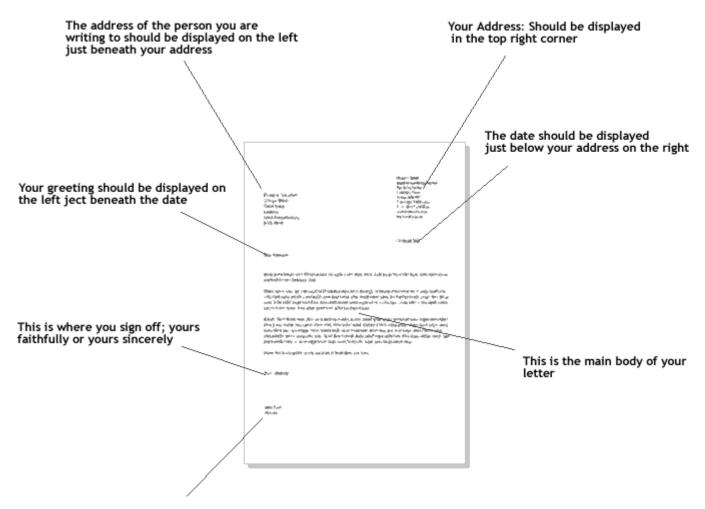


FORMAL WRITING

Layout

The example formal letter below details the general layout that it should conform to. Each aspect is

detailed more fully below the image.



This is where you sign and print your name







Various types of formal emails /letters

What do you do in the following letters?

application for a job

complaint

email asking for / giving information or news

inquiry

request

emails asking for / giving advice

invitation

apology

congratulations, thanks

regret, sympathy

Parts of a FORMAL EMAIL / LETTER:

- 1) A correct greeting (Dear Mr Jones, Dear Ms Peterson, Dear Sir/Madam)
- 2) An introduction in which we state the reason for writing
- **3) The main body** in which we develop our subject, introducing each main point in separate paragraphs
- 4) A final paragraph in which we sum up what we talked about before or express a wish for something to be done
- 5) An appropriate ending (Best regards + full name, Yours truly, Yours sincerely / faithfully)

Rules for writing an effective e-mail:

- 1 Use a **subject line** that tells the receiver what the e-mail is about. Don't just write *Information* or *Your e-mail.*
- 2 If you are writing to someone you don't know, start by **saying who you are** and **why you are writing.**
- 3 Use **written greetings** (Dear Mr Smith) and **endings** (Yours sincerely), just like in a formal letter.
- 4 Use **short**, **clear sentences**.
- 5 Use **paragraphs** for different subjects. Leave a space between paragraphs.







- 6 Use a **formal** and **polite** tone.
- 7 Don't use **signs**, e.g. \bigcirc or abbreviations, e.g. BTW (by the way).
- 8 Don't use **capital letters**. It feels like shouting.
- 9 **Don't repeat yourself.**
- 10 Check your spelling and punctuation. Use **spell check** when in doubt!

Exercises:

Match beginnings and endings of the following letters and state their type:

BEGINNINGS	ENDINGS		
 I am writing to complain about the items which I ordered from your catalogue last month. I would be grateful if you could send me further information concerning your summer courses in computer programming. I am writing to apply for the post of junior manager. I regret to inform you that you have not been accepted for the course. 	 A) I hope you will consider my application and I look forward to hearing from you. B) I hope that the matter will be resolved quickly and that my money will be promptly refunded. C) Thank you in advance for your help, and I look forward to hearing from you. D) Please do not hesitate to contact us again should you wish to reapply in the future. 		

Type:	1)	3)
	2)	4)

BEGINNINGS	ENDING		
 5) I am writing to request your help. 6) I am writing to complain about the faulty equipment which I received from your company last week. 7) I am writing to congratulate you on opening a new branch in Leeds. 8) We would be honoured to attend your daughter's wedding reception. 	 E) We look forward to the occasion. F) I would appreciate if you could give this matter serious consideration at your earliest convenience. G) I wish you all success in your future business. H) I trust that this matter will be given your immediate attention and I expect to receive a full refund in the near future. 		

Type:	5)	7)
	6)	8)

Useful vocabulary for different sorts of formal pieces of writing:

Check the expressions given below and ask for explanation if necessary.

General

I am writing to...

I am writing with reference to...

I am writing in connection with...







Enclosed/Attached please find...

Please answer/reply by...

Please contact us...

I / We look forward to -hearing from you.

-your reply/answer.

Thank you for your email / letter of /dated 20 December.

Thank you in advance.

Application for a job

I am writing to apply for the post of

I wish to apply for

I am writing in response to your advertisement

I believe I have the qualification and experience

I consider myself the ideal candidate

I graduated from Harvard University with a degree in

After graduating I was employed as a

I have enclosed a detailed CV as well as

I speak _____ fluently. = I am fluent in _____.

- I am good AT + ____ ing
- I hope you will consider my application

A complaint

I am writing to complain about...

I expect you to change the faulty product or receive a full refund.

I hope you will consider my complaint and the matter will be resolved at your earliest convenience.

I trust that this matter will be given your immediate attention.

I would be grateful if you could...

Could you please ...

Please give the matter your immediate attention.

Asking for information

I am writing in response to your advertisement...







I am very interested in -ing

I would be grateful if you could...

I would also like to know...

Please reply at your earliest convenience.

Thank you in advance for your help.

I am writing to inquire about . . . Could you please send me . . . at the address below/above

Giving information - notification

I am writing to inform you about...

I am writing to let you know that... Please be aware/informed that... I would like to inform you of / about...

I am happy to inform you that... Your request for funding has been approved.

We regret to inform you that you have not been chosen...

In case of any additional information please contact me by phone, or in writing to the above address.

Request

I am writing to request your help.

I am writing regarding a problem I encountered...

Thank you in advance for your help.

I hope you can solve my problem...

I hope you will consider my request.

I would appreciate if you could give this matter serious consideration.

Could you please send me your most recent brochure? Could you email/fax me the results of the market survey?

I would like to order ten copies of...

I would be very grateful if you could send me this information.

Please return the enclosed envelope with your payment.







Look at the below given examples of formal letters/e-mails. Check for unknown expressions and ask for explanation. Discuss the use of expressions and find synonyms or other equivalents, which can be used instead. Discuss the use of letters and their formal style of writing.

Write your own examples.

Memo		
To:	John Smith	
From:	Albert Johnson	
Date:	9/15/2010	
Ret	Your call from August 28, 2010	
	for your prompt response to my inquiry. However, my original question still remains. Looking war response	







COMPLAINTS

Javier Espinoza 8 Hayes St San Rafael, CA 94901

February 14, 2012

ABC Cell Phones Attn: Brian Blue 12 3rd St San Rafael, CA 94901

Re: Account Number: 3142-2342-1222-1225

Dear Brian Blue:

I am writing this letter regarding my cellular phone service with your company. In reviewing my recent statement, I noticed that the monthly service charge was \$120.00. However, my service contract indicates the monthly service charge I will be charged each month is \$50.00. Please send me clarification of this charge for my review.

I have enclosed a copy of my statement.

Please contact me at the address given above if you have any questions or need additional information.

Thank you for your prompt attention to this matter.

Sincerely,

Javier Espinoza

Enclosure







Complaint Letter

Sender Name Sender's Title or Position Sender's Organization Name Sender Street Address City, State, Zip Code

Date: DD/MM/YYYY

Recipient's Name Recipient's Position or Title Recipient's Organization Name Recipient's Street Address City, State, Zip Code

Dear Sir/ Madam,

I am writing this letter to bring your attention that I am not satisfied with your quality of services provided at (business name). I am talking about the services I took on DD/MM/YYYY and want to let you know I was very upset with your staff's performance. They used to deal with me quite inefficiently and did not show their interest which they must show while dealing with regular customers.

I have been a regular client of your business but now I am completely disappointed. I expect quality services from you and request you to address this issue with immediate attention. I expect full compensation and look forward to your replies within shortest time.

Yours Sincerely

Write Your Name Here







COMPLAINT LETTERS

Dear Sir/Madam

I am writing to inform you that the goods I bought from your company have not been supplied correctly.

On 29 August 2013 I visited your website and ordered a jigsaw puzzle with a personalized gift card. It was delivered this morning and there are several problems regarding my purchase.

Firstly, according to your website, orders normally take two weeks, but in fact it took over two months, arriving too late for me to offer it to my son as a birthday present. I sent a number of emails prior to his birthday, but they were never answered.

Secondly, it is not the size I had chosen. You have sent me a 150-piece puzzle instead of the 500-piece one I have ordered. This error put me in a tricky situation, as I had to deal with the rage of my ten-year-old son who has felt treated as a quite a bit younger child.

The final point I want to make concerns the gift card. You have mistaken the name of my son who is also congratulated on his wedding.

As compensation for all these problems, I feel that I should get my money back.

I look forward to hearing from you shortly.

Yours faithfully,

Paloma C.







Complaint Letter Sample

VISION CORNER Electron Plaza, Dhaka

Sep. 20, 2004

General Manager Sales Division Rankon Electronics Bijoy Sharbni, Dhaka-1100

Ref: Delay in the Execution of the order.

Dear Sir,

On 25th August, 2004, we placed our order No: H-15 with you for ten (10) Sony TV and five (5) national DVD Players. When your representative visited us, he assured the delivery to be made within two weeks but we haven't yet received the goods."

As the delivery has been delayed, we have lost our customers and caused us a great financial loss as well as a loss of considerable goodwill to us.

Please promptly dispatch the goods ensuring that we receive them not later than Monday, September 25, 04.

Yours faithfully

TV A. Taslim Sales Manager VISION CORNER







INQUIRIES

То:	HK supplier					
Subject:	Walkie Talkie					
Dear Madam/Sir,						
Christ	We are a UK importer of many products and we are looking for promotional items for Christmas. Please can you provide the following information on your products? Volume would be in the region of 10,000 units.					
Please provide an image of the products, packaging, your best price, lead time, international standards met.						
We look forward to your early reply.						
	Yours sincerely, Mr. John Citizen					
UK Buyer						

The final REVISION TASK (written in class): COURSE REVISION TESTIN





